Indicata Market Watch™ Used Car Insights Report

May 2025 | Edition 63

Electrification of the used car market is a marathon not a sprint





Market share of used cars under two years old accounts for around one third of all vehicles sold, showing slight growth trends.

In Denmark, France, Sweden and Portugal, used cars under two years old are losing market share.

Supply of very young used cars remains constant at over 40%.

Sales growth is mainly driven by petrol and mild hybrids.

BEVs and PHEVs achieve stable unit sales in the mid-age segment.

Proportionately fewer very young used LCVs are being sold.

Marketability of used passenger cars up to 4 years old remains stable across all fuel types.

Full hybrids only lost their top spot in MDS values to petrol cars in the youngest age segment.

BEVs continue to lag behind in terms of marketability in most countries.

Our Market Watch report is changing

Türkiye, on the other hand, stands out positively, but mainly due to a good turnover rate caused by high inflation.

Fully electric LCVs under 4 years old remain a problem with an average MDS of 155.

Diesel vans have improved their marketability in the middle age segment of 3-4 years by almost 14 points since the beginning of the year.

Average price indices for most fuel types have hardly changed.

Pure electric vehicles have lost 2.8 index points since January, but the trend is slowing.

In smaller markets with high electrification rates, such as Denmark, Belgium and the Netherlands, PHEVs have even seen positive price trends over several months.

In all other countries, petrol prices have stagnated over the past few months or improved, despite high volumes.

We are committed to providing the European used market with live used car data on sales, stock, and pricing to keep you abreast of the fast-moving environment.

We will continue to publish our comprehensive used market analysis and country commentary for Q1, Q2, Q3 and Q4 in January, April, July and October.

Meanwhile, Lite versions of the report will be published for the remaining eight months of the year which will include an overall European summary and country graphs and tables.

We hope you continue to enjoy our report.

Country	Latest used car price percentage point movement versus Jan 2023
Turkey	83.5pp
Poland	-6.1pp
Spain	-8.4pp
Sweden	-10.1pp
Portugal	-12.5pp
The Netherlands	-10.7pp
Italy	-12.6pp
Belgium	-10.4pp
France	-12.2pp
Austria	-11.7pp
Germany	-10.4pp
United Kingdom	-15.4pp
Denmark	-19.2pp
Average	-4.4pp
EU Region	-11.7pp

Rising new car production generates more younger used car volumes

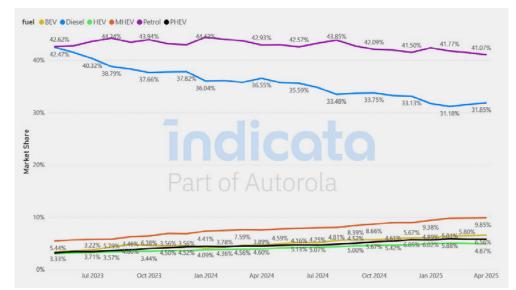
The trend towards younger used cars under two years old continued in Europe in April. Over several months, these vehicles have accounted for around one third of all used car sales and are showing a slight upward trend. However, individual markets are performing very differently. Denmark, France, Sweden and Portugal, for example, have seen a decline in sales of used vehicles less than two years old since the end of last year in favour of used vehicles over five years old, while in Germany the curve for very young used vehicles is pointing steeply upwards.

The share of this age group in the inventory also remains constant at over 40% on average in Europe, which is a sign that a steady stream of new vehicles is flowing in from the corresponding new registration channels, which have grown again, and is creating an oversupply. Production has long since resumed, and new vehicles are being sent into rental companies and commercial registrations, before being released onto the national used car market or for export after a short holding period.

The increases are driven by petrol and mild hybrids, while BEVs and PHEVs are stable in the 3- to 4-year age segment and have ensured growth throughout the last year. However, April showed the first signs of a turnaround and indicated a new boost in sales of younger electric vehicles. In contrast, the proportion of very young used light commercial vehicles is declining, while the age group over 5 years has grown from 45% to 48% most recently. The youngest age group, on the other hand, currently accounts for only around 27% of sales, with 3-4-year-old vans accounting for just under 25%. Unlike passenger cars, the picture here is consistent across Europe, with sales either stable or declining everywhere.

However, more than two-thirds of the relatively low volume of fully electric LCVs comes from the under-two-year-old group, because the share of this group in the supply has now grown to 11%. They account for less than 7% of sales and less than 3% across all ages, so the imbalance is causing strong sales and price pressure.

Sales Market Share by Month and Fuel Type - European Market



Sales Market Share by Month and Age Group - European Market



Full hybrids on par with petrol vehicles

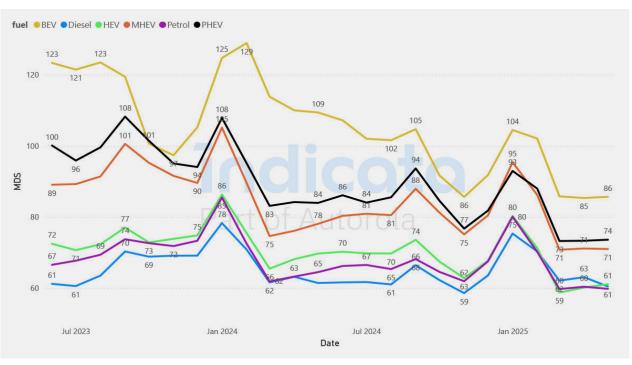
Following the usual seasonal sales and reduction in the accumulated used car inventory in the first quarter, used cars up to four years old across all fuel types have performed steadily in the second quarter. This means the supply/demand ratio has hardly changed. Only full hybrids are performing worse, but they are still on a par with petrol cars and thus share first place in terms of marketability.

In the segment for cars over five years old, however, the figures continue to improve in the second quarter thanks to increased sales. Apart from the youngest age cluster, the rankings remain unchanged thanks to their stable development. Full hybrids only had to relinquish first place to petrol vehicles in the youngest segment but remain number one in the other two clusters.

Despite recent improvements, Germany remains the only clear outlier for HEVs at country level. The ratio of sales share to stock share is not unfavourable. Full hybrids simply take longer to find a customer in Germany. BEVs continue to bring up the rear in most countries, often achieving average values of over 100. Only in Denmark and the UK is the sales rate high enough for very rapid sales, and with certain reservations, this also applies to Portugal and Sweden.

Türkiye also stands out positively, but mainly due to the special inflation situation, which is causing sales to skyrocket in all used car categories. However, good MDS values for BEVs are usually accompanied by sharp price declines, which significantly stimulate demand. Fully electric LCVs under four years old remain a problem, with an average value of 155 across all markets observed – even markets with a strong affinity for BEVs such as the Netherlands, Belgium and Denmark are no exception. In contrast, diesel vans, which dominate the market, have improved their marketability by almost 14 points since the beginning of the year to 65, particularly in the 3–4-year age segment.

MDS by Fuel Type - European Market



Top selling car models up to 4-years-old by volume

All powertrains	MDS	ICE	MDS	Hybrid	MDS	BEV	MDS
Volkswagen Golf	67.5	Volkswagen Golf	67.8	Toyota Yaris	53.2	Volkswagen ID.3	61.9
Volkswagen T-ROC	61.0	Volkswagen T-ROC	61.0	Toyota Corolla	52.6	Tesla Model 3	35.6
Peugeot 208	73.0	Peugeot 208	67.6	Toyota C-HR	58.9	Mini 3-door/5-door Hatch	53.1

Fastest selling car models up to 4-years-old by Market Days Supply

All powertrains	MDS	ICE	MDS	Hybrid	MDS	BEV	MDS
Mini Convertible	35.2	MG HS	33.6	Lynk & Co 01	40.9	Tesla Model 3	35.6
Tesla Model 3	35.6	Mini Convertible	35.1	Hyundai IONIQ	47.2	Mini Aceman	38.3
Mini Aceman	38.3	Mini 3-Door / 5-door Hatch	41.9	Toyota RAV 4	48.4	Polestar 2	39.0

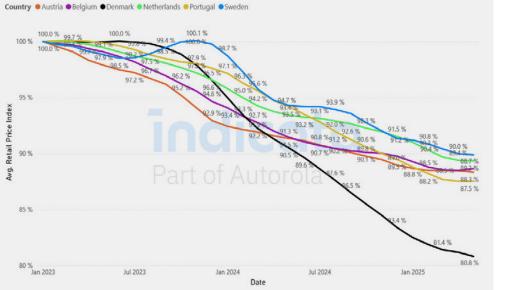
Prices are rising again in some markets and market segments

The average price indices for most types of fuel remained virtually unchanged in April. Although a downward trend can be observed, the loss of no more than 0.5 percentage points since the beginning of the year indicates relative stability overall. Only BEVs are still losing significant ground in terms of price. BEVs have lost 2.8 percentage points since January, but the decline is slowing and has averaged only 0.2 points since last month.

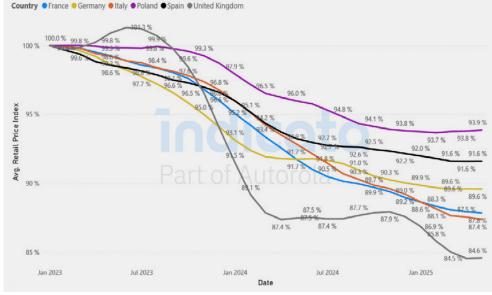
Large markets such as France and Spain have contributed to this with only slight price declines, and there are even signs of stabilisation in Germany and Italy, while the UK is showing a slight downward trend after a prolonged period of stability. Prices for plug-in hybrids are developing very differently from country to country. In smaller markets with strong electrification such as Denmark, Belgium and the Netherlands, upward trends have been recorded over several months, while in Spain, PHEVs have lost 2.4 index points since the beginning of the year, with last month contributing a further 0.5 points. The behaviour of used petrol car dealers in different countries is similarly diverse. Of course, in terms of volume, this is on a completely different scale to electric vehicles; after all, pure petrol cars still account for over 38% of the market and are the most common type of used vehicle on the European market.

Only in Germany, Portugal and Sweden has this fuel type seen a trend towards greater depreciation at present. However, Sweden is in a special position because, compared to January 2023, even higher relative price indices were measured for combustion engines, providing more room for downward movement. In all other countries, petrol prices have stagnated on average over the past few months or improved despite large numbers.

Retail Price (weighted. avg.) Index 100 = Jan - AT, BE, DK, NE, PT, SE



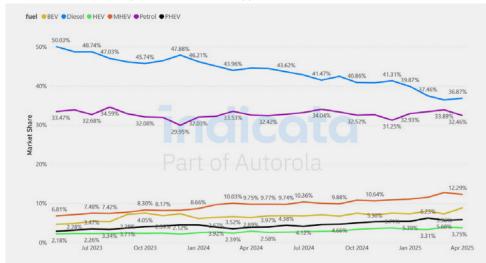
Retail Price (weighted. avg.) Index 100 = Jan - FR, DE, IT, PL, ES, GB



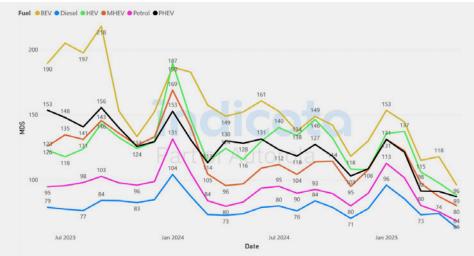
Please note that Indicata is currently in the process of enhancing the Marketwatch Retail Price Index. As a result, there may be variations compared to the versions available in previous months. We appreciate your understanding as we strive to deliver a better experience.



Sales Market Share by Month and Fuel Type - Austria

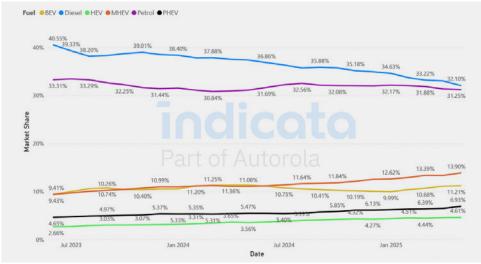


MDS by Fuel Type - Austria



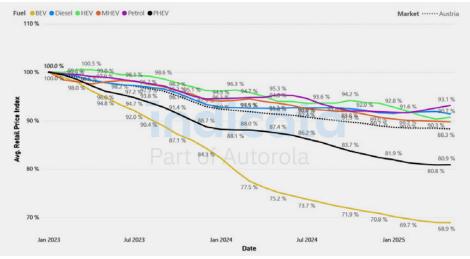
Top selling < 4-years-old by volume				
Make	Model	MDS		
Škoda	Octavia	57.3		
Volkswagen	Golf	63.7		
Volkswagen	Passat	47.3		

Stock Market Share by Month and Fuel Type - Austria



Retail Price (Weighted Avg.) Index 100 = Jan - Austria

BYD



Fastest selling < 4-years-old by Market Days Supply</th>MakeModelStock turnMDSPolestar238x9.6Mini3-door / 5-door Hatch21x17.5

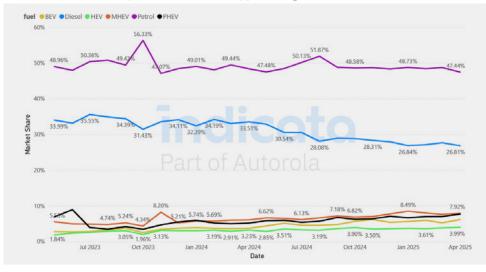
SEALION 7

27.8

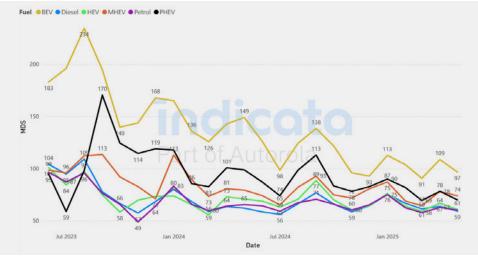
13x



Sales Market Share by Month and Fuel Type - Belgium

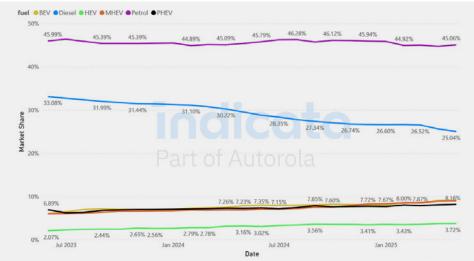


MDS by Fuel Type - Belgium

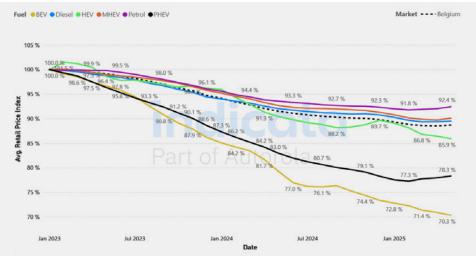


Top selling < 4-years-old by volume				
Make	Model	MDS		
BMW	1 Series	53.7		
BMW	3 Series	67.3		
Peugeot	208	41.5		

Stock Market Share by Month and Fuel Type - Belgium

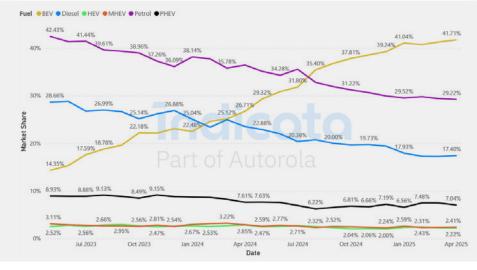


Retail Price (Weighted Avg.) Index 100 = Jan - Belgium

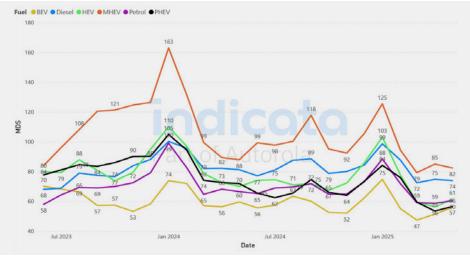


Fastest selling < 4-years-old by Market Days Supply				
Make	Model	Stock turn	MDS	
Dacia	Sandero	13x	26.8	
Hyundai	Tucson	9x	38.4	
Peugeot	208	9x	41.5	

Sales Market Share by Month and Fuel Type - Denmark

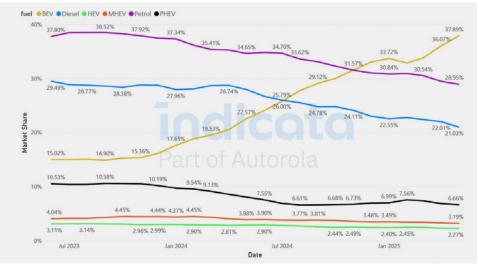


MDS by Fuel Type - Denmark

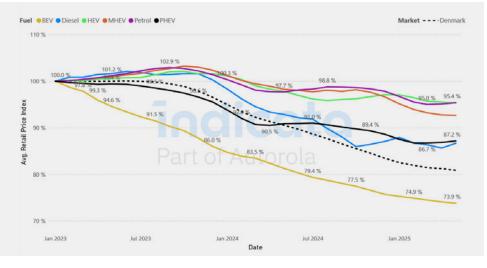


Top selling < 4-years-old by volume				
Make	Model	MDS		
Volkswagen	ID.3	43.0		
Volkswagen	ID.4	41.3		
Škoda	Enyaq	38.2		

Stock Market Share by Month and Fuel Type - Denmark



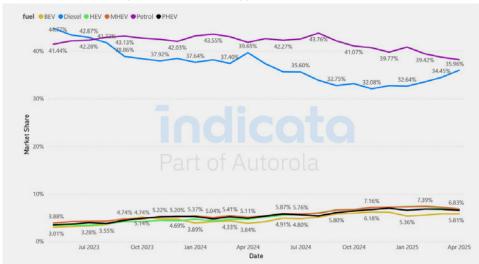
Retail Price (Weighted Avg.) Index 100 = Jan - Denmark



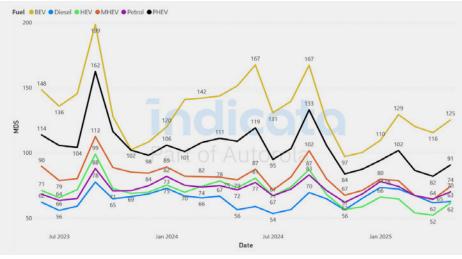
Fastest selling < 4-years-old by Market Days Supply

Make	Model	Stock turn	MDS
Polestar	2	11x	32.9
Peugeot	3008	10x	36.1
Cupra	Born	10x	37.0

Sales Market Share by Month and Fuel Type - France

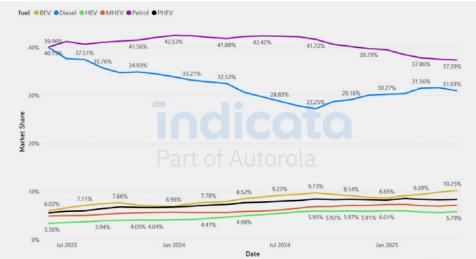




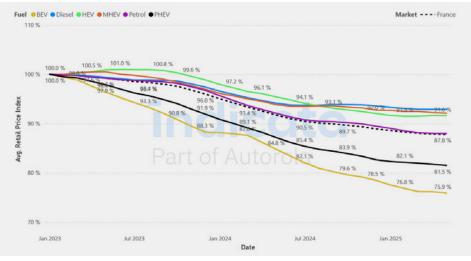


Top selling < 4-years-old by volume				
Make	Model	MDS		
Peugeot	208	88.7		
Renault	Clio	51.5		
Peugeot	2008	81.1		

Stock Market Share by Month and Fuel Type - France



Retail Price (Weighted Avg.) Index 100 = Jan - France



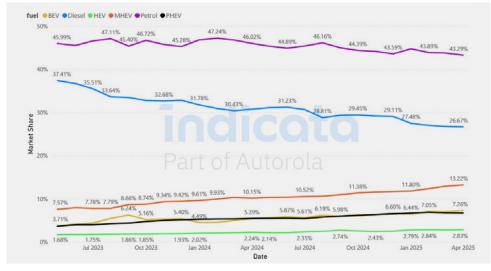
Fastest selling < 4-years-old by Market Days Supply</th> Make Model Stock turn Toyota RAV 4 10x

Toyota RAV 4	10x	36.7
Renault Symbi	oz 9x	38.7
Dacia Duste	9x	39.8

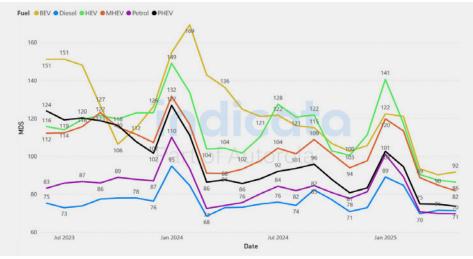
Indicata **Market Watch™** Used Car Insights Report

MDS

Sales Market Share by Month and Fuel Type - Germany

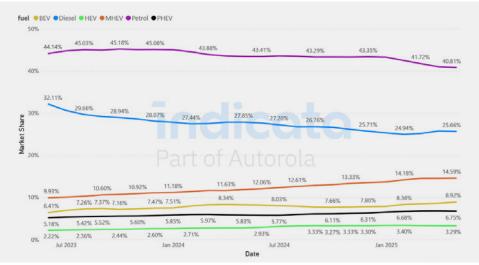


MDS by Fuel Type - Germany

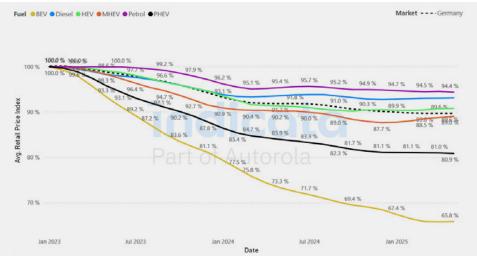


Top selling < 4-years-old by volume</th>MakeModelMDSVolkswagenGolf77.3VolkswagenT-ROC63.3OpelCorsa67.6

Stock Market Share by Month and Fuel Type - Germany



Retail Price (Weighted Avg.) Index 100 = Jan - Germany



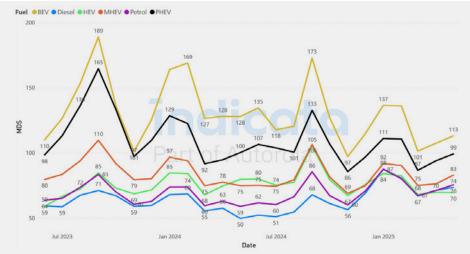
Fastest selling < 4-years-old by Market Days Supply</th>MakeModelStock turnMDSMiniAceman16x22.0

Mini	Aceman	16x	22.0
Tesla	Model 3	15x	23.7
Mini	Convertible	14x	25.2

Sales Market Share by Month and Fuel Type - Italy

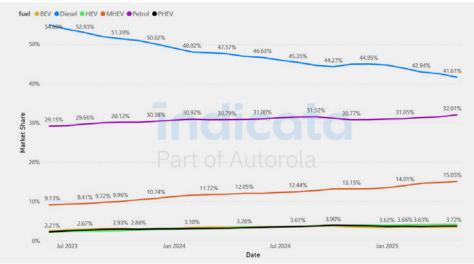


MDS by Fuel Type - Italy

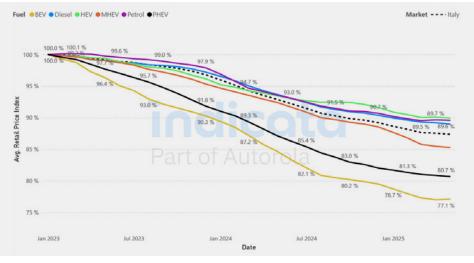


Top selling < 4-years-old by volume				
Make	Model	MDS		
Fiat	Panda	60.8		
Fiat	500	75.8		
Volkswagen	T-ROC	85.1		

Stock Market Share by Month and Fuel Type - Italy

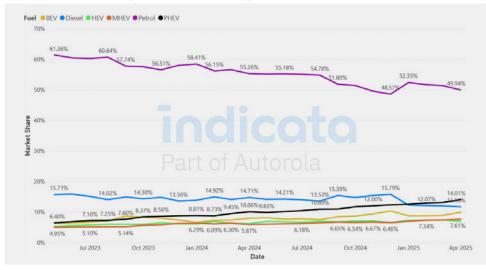


Retail Price (Weighted Avg.) Index 100 = Jan - Italy

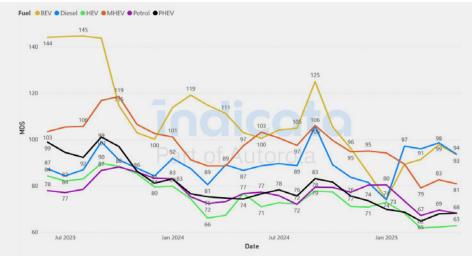


Fastest selling < 4-years-old by Market Days Supply Make Model Stock turn MDS 43.5 Corolla 8x Toyota Suzuki Ignis 8x 45.7 Aygo Aygo X 7x 48.1 Toyota

Sales Market Share by Month and Fuel Type - Netherlands

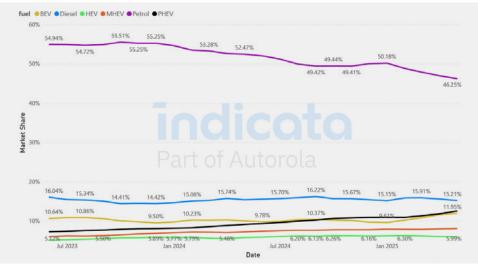


MDS by Fuel Type - Netherlands

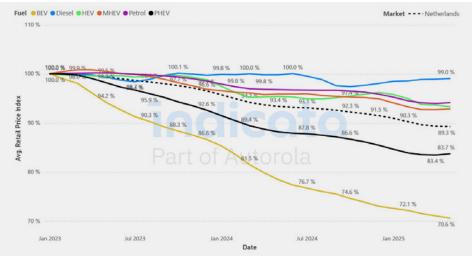


Top selling < 4-years-old by volume		
Make	Model	MDS
Volkswagen	Golf	78.2
Peugeot	208	67.9
Volvo	XC40	54.7

Stock Market Share by Month and Fuel Type - Netherlands

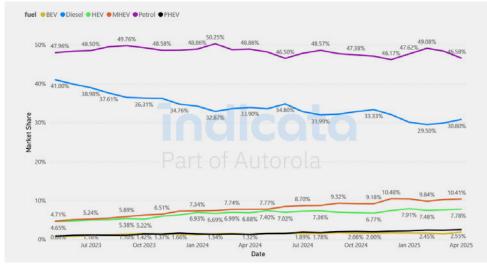


Retail Price (Weighted Avg.) Index 100 = Jan - Netherlands

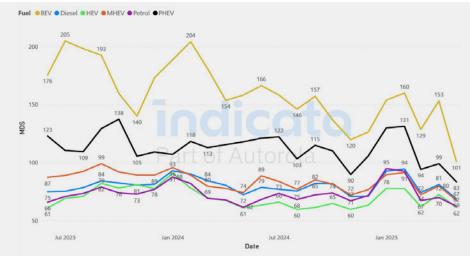


Fastest selling < 4-years-old by Market Days Supply Make Model Stock turn MDS 17.1 Tavascan 21x Cupra Terramar 22.9 Cupra 16x Tesla Model 3 10x 36.5

Sales Market Share by Month and Fuel Type - Poland

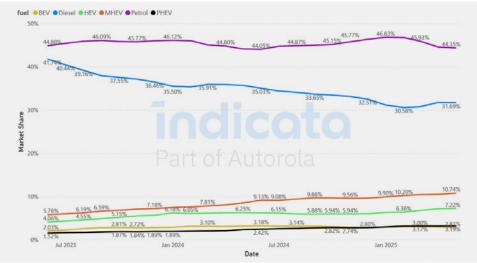


MDS by Fuel Type - Poland

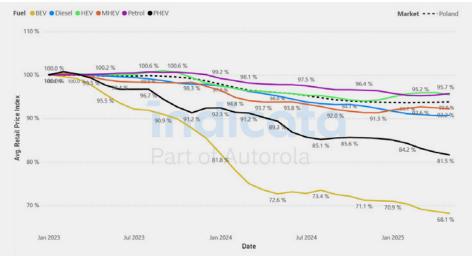


Top selling < 4-years-old by volume		
Make	Model	MDS
Toyota	Corolla	60.7
Toyota	Yaris	40.8
Volvo	XC60	59.5

Stock Market Share by Month and Fuel Type - Poland



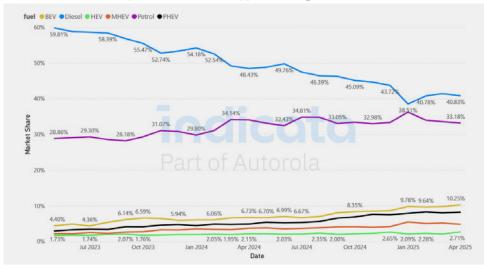
Retail Price (Weighted Avg.) Index 100 = Jan - Poland



Fastest selling < 4-years-old by Market Days Supply Make Model Stock turn MDS Volvo XC40 11x 33.8 Toyota Aygo Aygo X 9x 37.9 Toyota Yaris 9x 40.8



Sales Market Share by Month and Fuel Type - Portugal

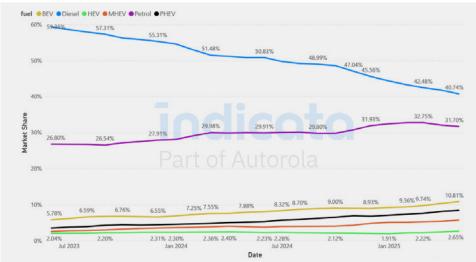


MDS by Fuel Type - Portugal

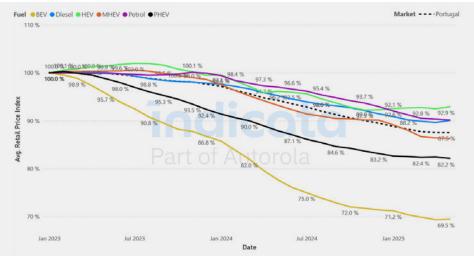


Top selling < 4-years-old by volume		
Make	Model	MDS
Peugeot	2008	59.7
Peugeot	208	65.1
Renault	Captur	72.2

Stock Market Share by Month and Fuel Type - Portugal



Retail Price (Weighted Avg.) Index 100 = Jan - Portugal



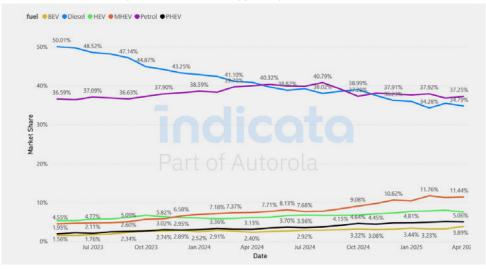
Fastest selling < 4-years-old by Market Days Supply</th>MakeModelStock turn

Traite			
DS Automobiles	DS 7 / DS 7 Crossback	10x	35.7
Dacia	Duster	9x	41.7
Volkswagen	T-ROC	8x	46.6

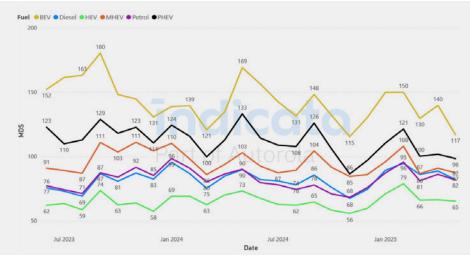
Indicata **Market Watch™** Used Car Insights Report

MDS

Sales Market Share by Month and Fuel Type - Spain

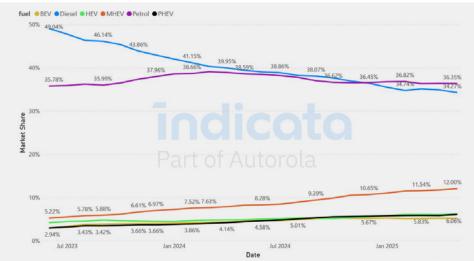




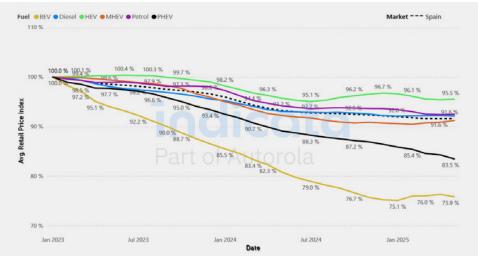


Top selling < 4-years-old by volume		
Make	Model	MDS
Nissan	Qashqai	82.8
Toyota	CH-R	50.4
Hyundai	Tucson	67.4

Stock Market Share by Month and Fuel Type - Spain



Retail Price (Weighted Avg.) Index 100 = Jan - Spain

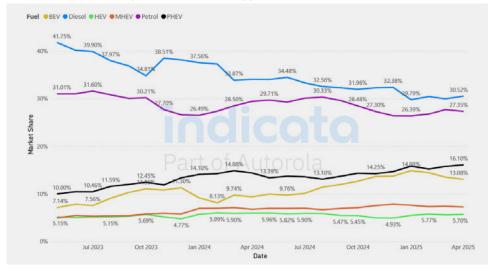


Fastest selling < 4-years-old by Market Days Supply

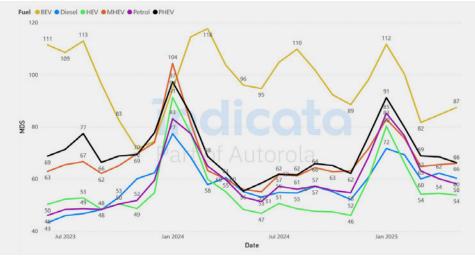
Make	Model	Stock turn	MDS
Toyota	Yaris Cross	11x	34.2
Lynk & Co	01	9x	41.4
Toyota	RAV 4	8x	44.7



Sales Market Share by Month and Fuel Type - Sweden

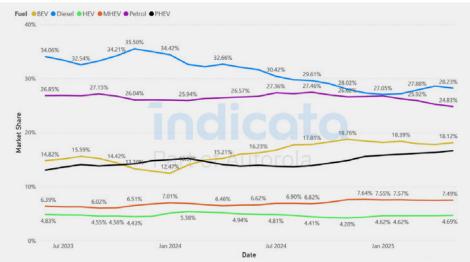


MDS by Fuel Type - Sweden

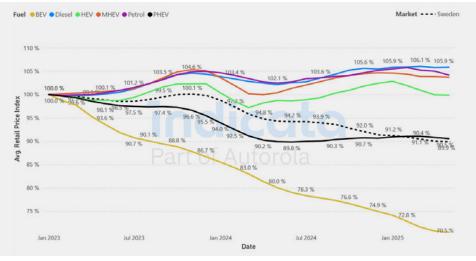


Top selling < 4-years-old by volume			
Make	Model	MDS	
Volvo	XC60	51.6	
Volvo	V60	47.8	
Volvo	XC40	50.0	


Stock Market Share by Month and Fuel Type - Sweden



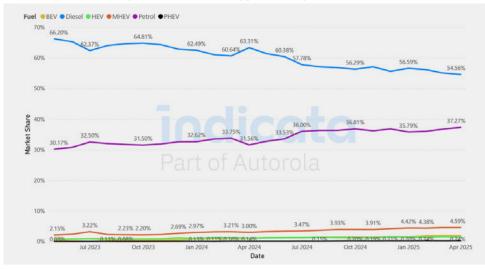
Retail Price (Weighted Avg.) Index 100 = Jan - Sweden



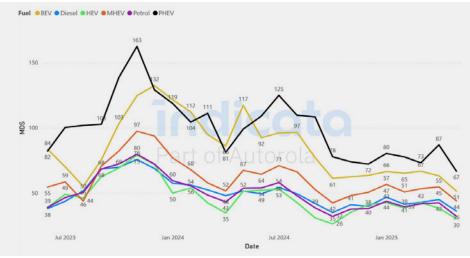
Fastest selling < 4-years-old by Market Days Supply Make Model Stock turn MDS Mini 29.4 3-door / 5-door Hatch 12x Volkswagen T-ROC 11x 31.8 Audi A1 11x 33.2



Sales Market Share by Month and Fuel Type - Türkiye

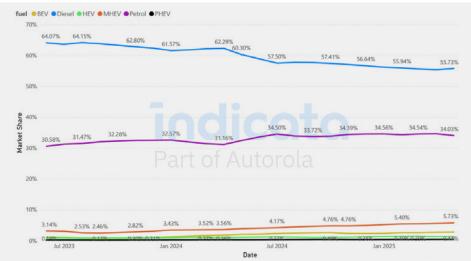


MDS by Fuel Type - Türkiye

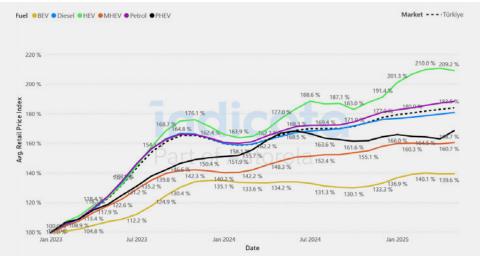


Top selling < 4-years-old by volume			
Make	Model	MDS	
Fiat	Egea	27.4	
Renault	Clio	23.5	
Renault	Mégane	28.8	

Stock Market Share by Month and Fuel Type - Türkiye



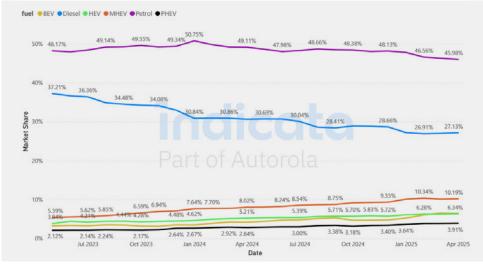
Retail Price (Weighted Avg.) Index 100 = Jan - Türkiye



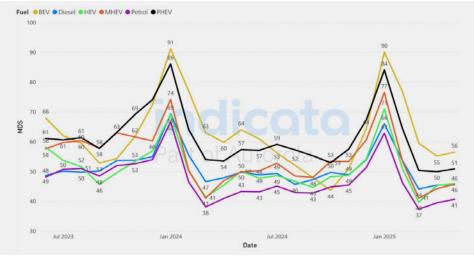
Fastest selling < 4-years-old by Market Days Supply Make Model Stock turn MDS 44x 8.2 Hyundai Tucson HS / EHS 23x 15.8 MG City Honda 22x 16.4

💥 United Kingdom

Sales Market Share by Month and Fuel Type - United Kingdom

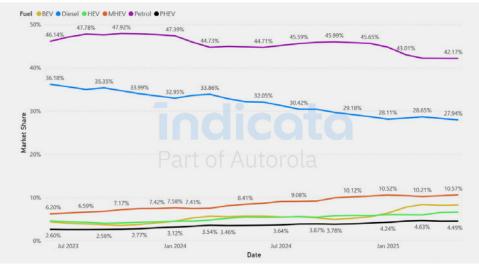


MDS by Fuel Type - United Kingdom

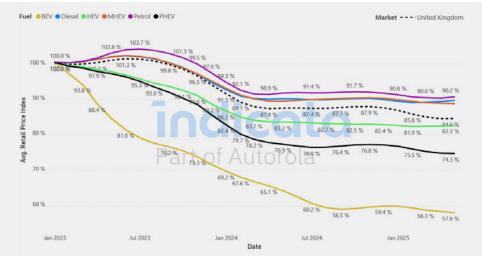


Top selling < 4-years-old by volume			
Make	Model	MDS	
Vauxhall	Corsa	37.2	
Ford	Puma	41.1	
Nissan	Qashqai	31.4	

Stock Market Share by Month and Fuel Type - United Kingdom



Retail Price (Weighted Avg.) Index 100 = Jan - United Kingdom



Fastest selling < 4-years-old by Market Days Supply</th>MakeModelStock turnMDSMiniConvertible15x23.3MGHS / EHS13x28.0

MX-5

Mazda

Indicata **Market Watch™** Used Car Insights Report

29.6

12x

If you are interested in contacting Indicata, please see below a list of country contacts or register through Indicata.com

Austria

Andreas Steinbach

Autorola - Market Intelligence -Indicata Office: +43 1 2700 211-90 Mobile: +43 664 411 5642 Email: ash@autorola.at

Belgium

Filip Dobbeleir Senior Manager Indicata Mobile: +32 (0)475/40 40 47 Phone: +32 (0)3/887 19 00 Email: fdo@autorola.be

Denmark

Palle Elgaard Email: pel@indicata.com

France

Jean-Rémi Thomas Sales Director Email: jrt@autorola.fr

Germany

Jonas Maik

Senior Key Account Manager Mobile: +49 151-402 660 18 Email: jmk@indicata.de

Italy

Davide Ghedini Key Account Manager Indicata Italy Autorola.it Phone: +39 030 9990459 Mobile: +39 331 1343893 Email: dag@indicata.it

Pietro Sportelli

Autorola.it **Mobile:** +39 3332495899 **Email:** psp@indicata.it

The Netherlands

Martijn Notten Head of Indicata Netherlands indicata.nl Mobile: +31 6 83117867 Email: mnn@autorola.nl

Poland

Krzysztof Stańczak

Indicata Business Development Manager **Mobile:** +48 505 029 381 **Email:** kst@indicata.pl

Portugal

Sandra Sequerra – Portugal Solutions & Indicata Business Unit Manager Phone: +351 271 528 135 Mobile: +351 925 299 243 Email: sas@autorola.pt

Spain

Juan Menor de Gaspar Indicata Business Consultant Phone: +34 609 230 236 Email: jmd@autorola.es

Sweden

Yngvar Paulsen Autorola.se Email: ypn@autorola.se

Denmark / Nordic

Palle Elgaard Head of Indicata, Nordic Mobile: +45 2927 0640 Email: pel@indicata.com

Türkiye

Aslı GÖKER Deputy General Manager - Indicata Phone: +90 212 290 35 30 Mobile: +90 533 157 86 05 Email: asl@indicata.com.tr

UK

Dean Merritt Head of Sales - Indicata Mobile: +44 (0)7739 047706 Email: dm@autorola.co.uk On the 24th of March 2020 Indicata published its White Paper "COVID-19 To what extent will the used car market be affected (and how to survive)?"

This document explored:

Early market trends

Initial impact of the virus and the social distancing measures implemented.

Market scenarios

A range of impacts based on infection rate development and historical market data.

Mitigation

Risk assessment by sector coupled with potential corrective actions.

We committed to keeping the market Indicata Market Watch is a regular PDF published on or around the 20th of the month which includes stocking, sales and Market Day's Supply trends split by fuel type. We are committed to updating the market with live data and providing information on sales, stock, and pricing to keep you abreast of the fast-moving environment.

We are pleased to present our latest **"Indicata Market Watch"** iteration which covers 13 European countries. We are providing a comprehensive used market analysis with commentary for each country for Q1, Q2, Q3 and Q4 in January, April, July and October

Meanwhile, Lite versions of the report will be published for the other eight months of the year which include an overall European summary and country graphs and tables.

How do we produce our data?

Indicata analyses 14m Used Vehicle adverts across Europe daily, and our system goes through extensive data cleansing processes to ensure data integrity.

This report's sales (deinstall data) are based on advertisements from recognised automotive retailers for actual used vehicles. As such, it does not include data related to private (P2P) advertisements.

When an advert is removed from the internet, it is classified as a "Sale."



Indicata Market Watch™ Used Car Insights Report

For more insights on B2B market trends, please visit indicata.com/market-watch

